BREA, CA 92823

Single Family Homes



Slight downward trend

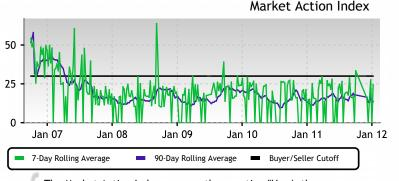
This Week

The median list price in BREA, CA 92823 this week is \$575,000.

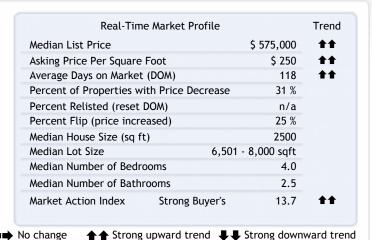
Inventory has been lightening lately and the Market Action Index has been trending up. Though days-on-market is increasing, these are mildly positive indications for the market.

Supply and Demand

Home sales have been exceeding new inventory for several weeks.
 While still a Buyer's market, prices seem to have responded by moving upward. If the demand trends continue, expect prices to keep marching upward, especially once we see a Seller's Market.



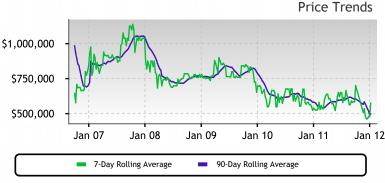
The Market Action Index answers the question "How's the Market?" by measuring the current rate of sale versus the amount of the inventory. Index above 30 implies Seller's Market conditions. Below 30, conditions favor the buyer.



Price

 The market for this zip code continues its bounce again this week. We're a long way from the market's high point so watch the Market Action Index to predict how long this trend will last.

♠ Slight upward trend



Quartiles

q o o i titico										
Quartile	Characteristics per Quartile Quartile Median Price Sq. Ft. Lot Size Beds Baths Age Inventory New Absorbed DOM									where each quartile is 25% of homes ordered by price.
Top/First	\$ 862,500	3700 ^{10 - 20 acres}	5.0	3.0	32	4	1	0	78	Most expensive 25% of properties
Upper/Second	\$ 624,449	2500 not available	4.0	2.8	8	4	1	0	121	Upper-middle 25% of properties
Lower/Third	\$ 508,750	2272 4,501 - 6,500 sqft	3.5	2.5	21	4	1	2	128	Lower-middle 25% of properties
Bottom/Fourth	\$ 34,000	1077 4,501 - 6,500 sqft	2.0	2.0	36	4	0	0	144	Least expensive 25% of properties

ADAM BRETT - ERIC URBAN | WWW.REALTORADAM.COM | 714.496.8116